

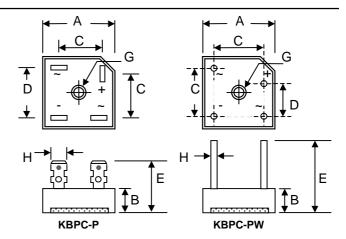
15A SINGLE-PHASE BRIDGE RECTIFIER

Features

- Diffused Junction
- Low Reverse Leakage Current
- Low Power Loss, High Efficiency
- Electrically Isolated Epoxy Case for Maximum Heat Dissipation
- Case to Terminal Isolation Voltage 2500V
- Recognized File # E157705

Mechanical Data

- Case: Molded Plastic with Heatsink, Available in Both Low Profile and Standard Case
- Terminals: Plated Faston Lugs or Wire Leads, Add "W" Suffix to Indicate Wire Leads
- Polarity: As Marked on Case
- Mounting: Through Hole with #10 Screw
- Mounting Torque: 23 cm-kg (20 in-lbs) Max.
- Weight: 21 grams (KBPC-P); 18 grams (KBPC-PW)
- Marking: Type Number
- Lead Free: For RoHS / Lead Free Version,
 Add "-LF" Suffix to Part Number, See Page 4



		PC-P e / Standard	KBPC-PW Low Profile / Standard			
Dim	Min	Max	Min	Max		
Α	28.40	28.70	28.40	28.70		
В	7.50 / 10.97	8.50 / 11.23	7.50 / 10.97	8.50 / 11.23		
С	15.70	16.70	17.10	19.10		
D	17.50	18.50	10.90	11.90		
Е	22.50 / 22.86	23.50 / 25.40	30.50	_		
G	Hole for #10 screw, 5.08Ø Nominal					
Н	6.35 T	ypical	0.97Ø	1.07Ø		
All Dimension in mm						

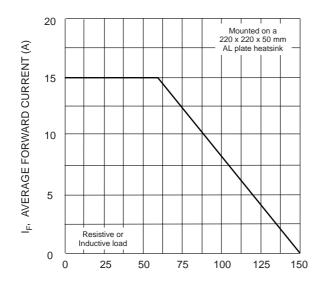
Maximum Ratings and Electrical Characteristics @TA=25°C unless otherwise specified

Single Phase, half wave, 60Hz, resistive or inductive load. For capacitive load, derate current by 20%.

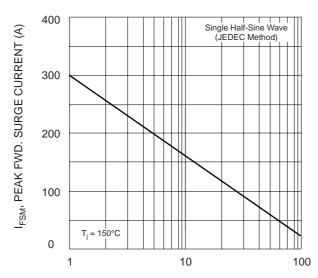
Characteristic	Sumbol KBPC15								Unit			
Characteristic	Symbol	00P	01P	02P	04P	06P	08P	10P	12P	14P	16P	Onit
Peak Repetitive Reverse Voltage Working Peak Reverse Voltage DC Blocking Voltage	VRRM VRWM VR	50	100	200	400	600	800	1000	1200	1400	1600	V
RMS Reverse Voltage	VR(RMS)	35	70	140	280	420	560	700	840	980	1120	V
Average Rectified Output Current @T _A = 60°C	lo	15							Α			
Non-Repetitive Peak Forward Surge Current 8.3ms Single half sine-wave superimposed on rated load (JEDEC Method)	İFSM	300							Α			
Forward Voltage per leg @I _F = 7.5A	VFM	1.1				V						
Peak Reverse Current $@T_C = 25^{\circ}C$ At Rated DC Blocking Voltage $@T_C = 125^{\circ}C$	lкм	10 500				μΑ						
I ² t Rating for Fusing (t < 8.3ms)	l ² t	373							A ² s			
Typical Junction Capacitance (Note 1)	Cj	200							pF			
Typical Thermal Resistance per leg (Note 2)	R _θ JC	2.6							°C/W			
RMS Isolation Voltage from Case to Leads	Viso	2500							V			
Operating and Storage Temperature Range	Tj, Tstg	-65 to +150						°C				

Note: 1. Measured at 1.0 MHz and applied reverse voltage of 4.0V D.C.

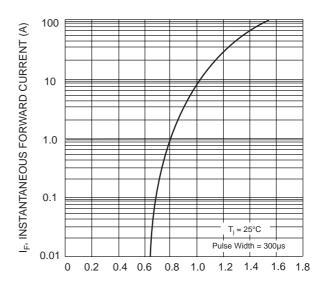
2. Thermal resistance junction to case, mounted on heatsink.



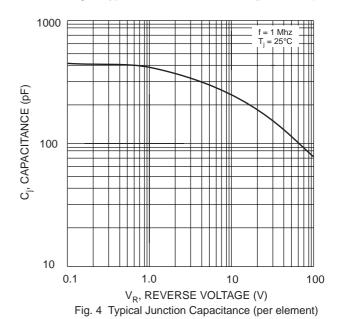
 $\rm T_A, \, AMBIENT \, TEMPERATURE \, (^{\circ}C)$ Fig. 1 Forward. Current Derating Curve



NUMBER OF CYCLES AT 60 Hz Fig. 3 Max Non-Repetitive Surge Current



 $\rm V_F$, INSTANTANEOUS FORWARD VOLTAGE (V) Fig. 2 Typical Forward Characteristics (per element)



1.0 T_j = 125°C

1.0 T_j = 125°C

1.0 T_j = 25°C

20 40 60 80 100 120 140

PERCENT OF RATED PEAK REVERSE VOLTAGE (%)
Fig. 5 Typical Reverse Characteristics (per element)

MARKING INFORMATION

KBPC-P

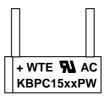


WTE = Manufacturer's Logo KBPC15xxP = Device Number

xx = 00, 01, 02, 04, 06, 08, 10, 12, 14 or 16

Polarity = As Marked on Body

KBPC-PW



WTE = Manufacturer's Logo KBPC15xxPW = Device Number

xx = 00, 01, 02, 04, 06, 08, 10, 12, 14 or 16

Polarity = As Marked on Body

PACKAGING INFORMATION

BULK

Case Style	Inner Box Size L x W x H (mm)	Quantity (PCS)	Carton Size L x W x H (mm)	Quantity (PCS)	Approx. Gross Weight (KG)		
КВРС-Р	195 x 195 x 40	50	405 x 205 x 240	500	12.0		
KBPC-PW	195 x 195 x 40	50	405 x 205 x 240	500	11.0		

Note: 1. Paper box, white or brown color.

ORDERING INFORMATION

Product No.	Package Type	Shipping Quantity			
KBPC1500P	Square Bridge	50 Units/Box			
KBPC1500PW	Square Bridge	50 Units/Box			
KBPC1501P	Square Bridge	50 Units/Box			
KBPC1501PW	Square Bridge	50 Units/Box			
KBPC1502P	Square Bridge	50 Units/Box			
KBPC1502PW	Square Bridge	50 Units/Box			
KBPC1504P	Square Bridge	50 Units/Box			
KBPC1504PW	Square Bridge	50 Units/Box			
KBPC1506P	Square Bridge	50 Units/Box			
KBPC1506PW	Square Bridge	50 Units/Box			
KBPC1508P	Square Bridge	50 Units/Box			
KBPC1508PW	Square Bridge	50 Units/Box			
KBPC1510P	Square Bridge	50 Units/Box			
KBPC1510PW	Square Bridge	50 Units/Box			
KBPC1512P	Square Bridge	50 Units/Box			
KBPC1512PW	Square Bridge	50 Units/Box			
KBPC1514P	Square Bridge	50 Units/Box			
KBPC1514PW	Square Bridge	50 Units/Box			
KBPC1516P	Square Bridge	50 Units/Box			
KBPC1516PW	Square Bridge	50 Units/Box			

- Shipping quantity given is for minimum packing quantity only. For minimum order quantity, please consult the Sales Department.
- To order Lead Free version (with Lead Free finish), add "-LF" suffix to part number above. For example, KBPC1500P-LF.

 To order Lead Free version (with Lead Free finish), add "-LF" suffix to part number above. For example, KBPC1500P-LF.

Won-Top Electronics Co., Ltd (WTE) has checked all information carefully and believes it to be correct and accurate. However, WTE cannot assume any responsibility for inaccuracies. Furthermore, this information does not give the purchaser of semiconductor devices any license under patent rights to manufacturer. WTE reserves the right to change any or all information herein without further notice.

WARNING: DO NOT USE IN LIFE SUPPORT EQUIPMENT. WTE power semiconductor products are not authorized for use as critical components in life support devices or systems without the express written approval.

Won-Top Electronics Co., Ltd.

No. 44 Yu Kang North 3rd Road, Chine Chen Dist., Kaohsiung, Taiwan

Phone: 886-7-822-5408 or 886-7-822-5410

Fax: 886-7-822-5417 Email: sales@wontop.com Internet: http://www.wontop.com

We power your everyday.